Proven Mine Development Team Building The Next Mid-Tier Gold Mining Company MINERA ALAMOS

Metals Investor Forum –Virtual Conference April 30th 2020

TSX-V: MAI

Forward Looking Statements

This presentation contains certain "forward-looking statements". All statements, other than statements of historical fact, that address activities, events or developments that Minera Alamos believes, expects or anticipates will or may occur in the future are forward-looking statements.

Forward-looking statements are often, but not always, identified by the use of words such as "seek", "anticipate", "believe", "plan", "estimate", "expect", and "intend" and statements that an event or result "may", "will", "can", "should", "could", or "might" occur or be achieved and other similar expressions.

These forward-looking statements reflect the current internal projections, expectations or beliefs of Minera Alamos based on information currently available to Minera Alamos. Forward-looking statements are subject to a number of risks and uncertainties, including those detailed from time to time in filings made by Minera Alamos with securities regulatory authorities, that may cause the actual results of Minera Alamos to differ materially from those discussed in the forward-looking statements, and even if such actual results are realized or substantially realized, there can be no assurance that they will have the expected consequences to, or effects on Minera Alamos.

Minera Alamos expressly disclaims any obligation to update or revise any such forward-looking statements. This presentation is not for distribution to United State newswire services and not for dissemination in the United States. The securities discussed herein have not been and will not be registered under the United States Securities Act of 1933 (the "US Securities Act"), as amended, or the securities laws of any state and may not be offered or sold in the United States or to US persons (as defined in Regulation S of the US Securities Act) unless an exemption from registration is available.

The Preliminary Economic Assessments (PEA) discussed in this presentation are preliminary in nature, includes inferred mineral resources that are considered too speculative geologically to have the economic considerations applied to them that would enable them to be categorized as mineral reserves, and there is no certainty that the preliminary economic assessment will be realized. Economic studies will need to be completed prior to accurate guidance and projections can be provided.

Darren Koningen, P. Eng., President of Minera Alamos is the Qualified Person (within the meaning of National Instrument 43-101) responsible for the information contained in this presentation. To the best of knowledge, information and belief of Minera Alamos, there is no new material scientific or technical information that would make the disclosure of the mineral resources set out in this presentation to be inaccurate or misleading.

For further information on the technical data provided in this presentation, including the key assumptions underlying the mineral resource herein, data verification, quality assurance program, quality control measures applied, risks and uncertainties please refer to the SEDAR filings of Minera Alamos as listed below:

• NI 43-101 Technical Report titled "Mineral Resource Update and Preliminary Economic Assessment of the La Fortuna Gold Project, Durango State, Mexico" by CSA Global, dated July 13, 2018

Please note that all financial figures are in Canadian dollars, unless otherwise stated.

Covid-19

Given the rapidly evolving nature of the Coronavirus (COVID-19) pandemic, Minera Alamos is actively monitoring the situation in order to continue to maintain as best as possible the activities while striving to protect the health of its personnel. Minera Alamos' activities will continue to align with the guidance provided by local, provincial and federal authorities in both Canada and Mexico.

The company has established measures to continue normal activities while protecting the health of its employees and stakeholders. Depending on the evolution of the virus, measures may affect the regular operations of Minera Alamos, the participation of staff members in IR events outside Canada, and in-person meetings of the BOD. For more information please refer to releases dated March 18th, 2020 and April 3rd, 2020.





Investment Thesis Why invest in us? Multi-leveraged!

We are

PROVEN BUILDERS

- 3 successful mines put into production in last 12 years
- Strong operational expertise in heap leach mining
- Ability to expedite projects towards production and minimize initial CAPEX requirements

Our Execution Risks are

- Cornerstone financial & technical partner: Osisko Gold Royalties
- Pro-mining Mexico ranks among the most favoured mining and exploration jurisdictions globally
- Assets located in prolific mining districts
- Fully funded to complete construction

We are at **DEVELOPMENT STAGE**

- 100 % Owned Assets
- 2 high-quality, open pit development-stage assets
- Near-term production One permitted and under construction; Second nearing the end of the permitting process

We have

GROWTH POTENTIAL

- Santana Resource Expansion & Follow up on new discoveries
- Significant exploration upside to grow resources and production profile
- Organic Production Growth
- Consolidation Plan Targeting Complementary Advance Projects



Capital Structure Company snapshot

Capital Structure

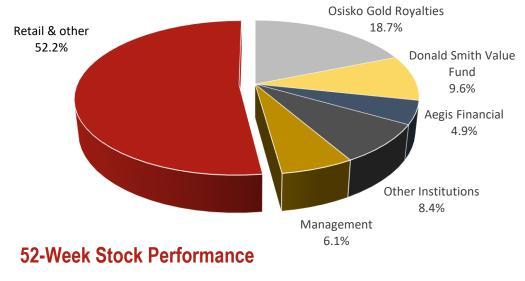
Ticker	TSXV:MAI
Share Price (as of April 29 th , 2020)	C\$0.385
Basic Shares Outstanding	407.5M
Options	25.9M
Warrants	2.8M
Fully Diluted Shares Outstanding	436.2M
Market Capitalization (Basic)	C\$156.8M
Cash & Cash Equivalents	~C\$14.2M
Investment Holdings	~C\$2.1M
Debt ¹	C\$2.0M
Enterprise Value	C\$142.5M

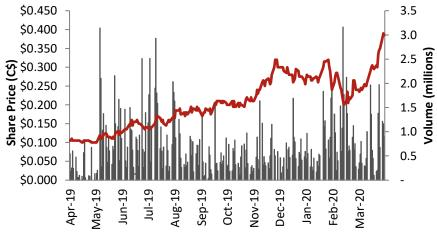
Analyst Coverage

Haywood Capital Markets	Kerry Smith
Roth Capital	Joe Reagor
Red Cloud Klondike Strike	Derek Macpherson
Cormark Securities	

¹ Comprised of C\$2.0 million senior secured convertible loan provided by Osisko Gold Royalties Ltd. The loan bears an interest rate equal to LIBOR + 8.5% with interest and principal payable upon maturity in June 2020. Osisko Gold Royalties Ltd. has the option to convert the loan into a 1.0% NSR royalty on the La Fortuna Gold Project







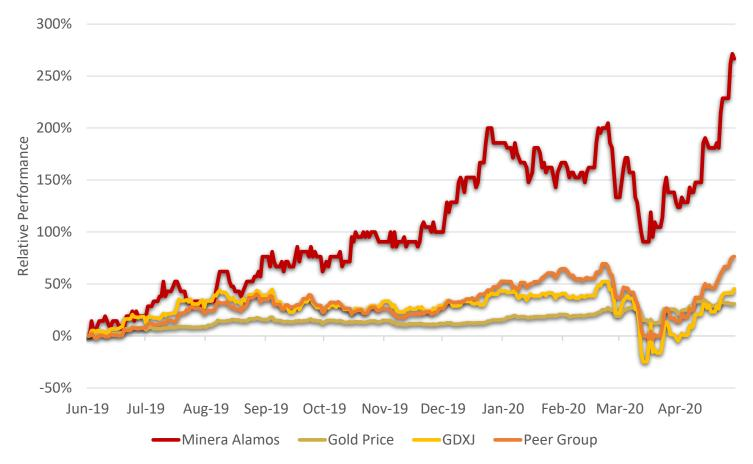
4



Equity Performance Outperformance of Peer Group, Gold and GDXJ

- Minera Alamos has outperformed each of the GDXJ, gold price, and its peer group since June 1, 2019
- Minera Alamos saw ~81M warrants expire or be exercised from April-June 2019, followed by a further 2M warrants in July 2019, removing a large overhang on the share price
- Warrant overhangs should be a thing of the past as Minera Alamos has successfully completed 3 successive straight share financings
- Coupled with delivering on significant de-risking events such as the successful permitting of Santana, Minera Alamos has continued to trend upwards as the sector's growth slowed

Minera Alamos Performance Versus Gold Price and Peers | Since June 1, 2019

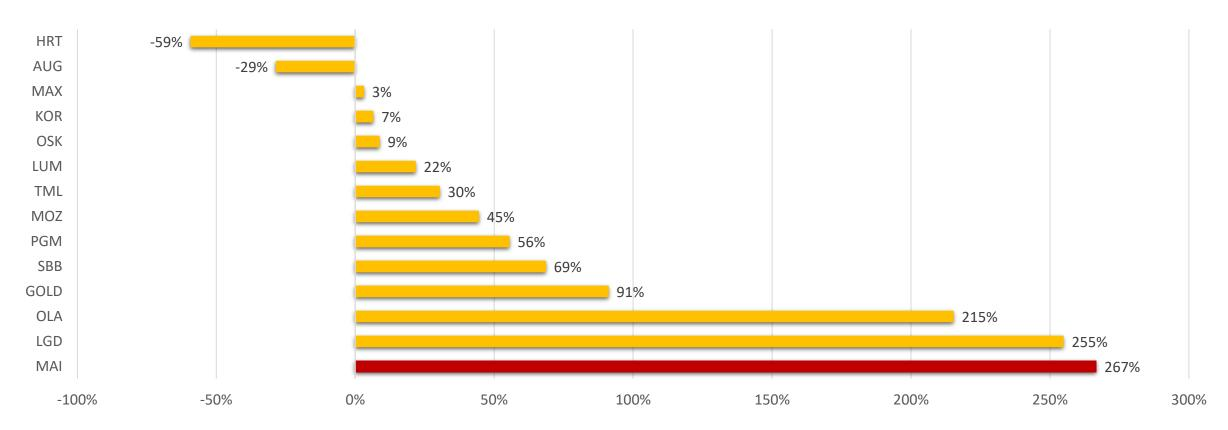


Source: Company Filings, Capital IQ | Note: Peer Group displayed on subsequent slide



Equity Performance Outperformance of Peer Group, Gold and GDXJ

Minera Alamos Performance Versus Gold Price and Peers | Since June 1, 2019



Source: Company Filings, Capital IQ



The Team Management & Board of Directors



Darren Koningen	+20 years of engineering/metallurgical experience and led the development of Castle Gold's El Castillo project prior to its sale to Argonaut	
CEO and Director	Designed, constructed, commissioned and operated two gold heap leach operations in Mexico under budget and on time	
Doug Ramshaw	+25 years of experience the mineral resource sector as a former mining analyst and senior executive of several exploration companies with focus on	
President, Director	mineral project evaluation, M&A and business development strategies supporting corporate growth; Director of Great Bear Resources	
Ruben Padilla Non-Executive Director	+25 years of of diverse mining and exploration experience focused on the Americas. He served as Exploration Country Manager in Peru and Colombia for AngloGold Ashanti and as Chief Geologist for the Americas exploration group; Currently Chief Geologist of Talisker Exploration Services Inc.	
Bruce Durham	+40 years of experience in the mining and exploration industry and was a member/leader of various exploration teams credited with the discovery of	
Non-Executive Director	several mines in the Hemlo and Timmins areas; President and CEO of Nevada Zinc Corporation	
Chris Chadder	+20 years of financial management experience and has served in senior roles with various mining companies in all stages of the mining cycle including	
CFO	involvement in the development and commissioning of 3 mines in the last 10 years	
Federico Alvarez	+30 years experience within academia, government and the mining industry, primarily in Mexico	
VP Project Development	Past VP Operations for Argonaut Gold and Castle Gold and for 10 years was Director of Mining Affairs for the State of Guanajuato	
Miguel Cardona	+20 years experience as a geological engineer in mineral exploration and underground and open pit mining operations	
VP Exploration	Led the 3x increase of El Castillo's gold resource for Castle Gold from 400 Koz to 1.2 Moz	
Carolina Salas VP Technical Services	+15 years of of experience in design/ construction, operation, metallurgy and maintenance at various projects sites throughout Mexico, 6 of which at Peñoles. Oversaw all gold processing and recovery facilities at Lluvia de Oro gold heap leach project in Sonora	
Victoria Vargas VP Investor Relations	+18 years of experience in the mining sector, she started her career at Kinross Gold Corporation and joined Alamos Gold Inc. in 2004 and led the effort to increase investor exposure and positively upgrade the company from the TSX Venture to the TSX.	



High Quality Assets

Santana – 100% owned La Fortuna – 100% owned

MINERA ALAMOS

TSX-V: MAI

Santana Project Near-term production opportunity

Low CAPEX (~C\$10m) heap leach development project with bulk test mining completed and permits approved

Location/Infrastructure

- Sonora State, Mexico; 100% owned; 8,500 ha
- Accessible by paved highway
- 50 km SW of Alamos Gold's 3M oz Mulatos Gold Mine

Mine Plan/Stage

- Near-term production opportunity (8-month construction); pre-commercial bulk mining and leaching completed
- ~50,000 t mined to date with excellent recoveries; MIA/ETJ permits received in July/August 2019
- Construction of initial proposed 25-30,000 oz/y operation underway (Mining to commence in Q4 2020)

Exploration Upside

MINERAVALAMOS

- +30,000 m of drilling to date; multiple high-priority exploration targets (additional pipes) identified across the property
- All zones are open along strike and at depth; Multiple new discoveries made during 2018 drill campaign

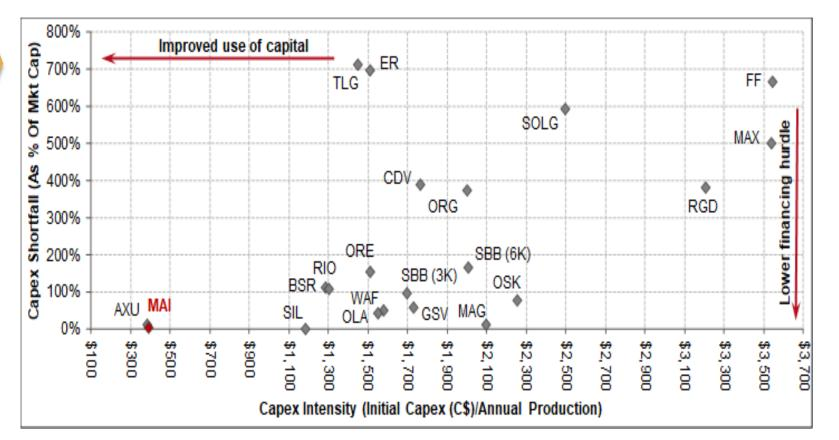


10

Economics Construction Funding Announced

\$14 Million Royalty/Equity Construction Announced December 2019

- \$6 million equity financing with largest shareholder Osisko Gold Royalties increasing their stake in the Company from 12.5% to 18.7% (Completed)
- Third consecutive straight share (no warrant) financing
- \$5 million 3% life-of-mine NSR (Completed)
- \$3 million optional facility (Available)
- Fully funded to complete construction of first mine in 2020



Source: Cormark Securities



Santana Project Construction Highlights







Test Mining Completed

- ~50,000 t mined
- Recovered gold grade +0.67 g/t
- Various crush sizes tested <1/2"-5/8" up to 3" resulting in consistent recoveries across test sizes
- Excellent percolation eliminating the need for agglomeration

Mine Construction

- Construction underway since January 2020
- Estimated completion in 8 months
- Explosive storage & detonator bunkers completed
- With the help of the community in Q1 2020 the Company has begun preparing the areas designated for the leach pads and holding ponds, as well as initiate road construction within the planned mine area



Santana Project Construction Highlights



MINERAVALAMOS



Crushing, Screening & Agglomeration System Purchase

- Design capacity of approximately 300 tph (5,000-6,000 tpd) taking run-ofmine ("ROM") heap leach material and crushing/screening (three stage crushing) to a fine size passing 3/8"
- The system will provide the opportunity to move crushing in-house as the Santana operation expands
- Acquired for a fraction of the replacement cost of the system (C\$1.2 million)

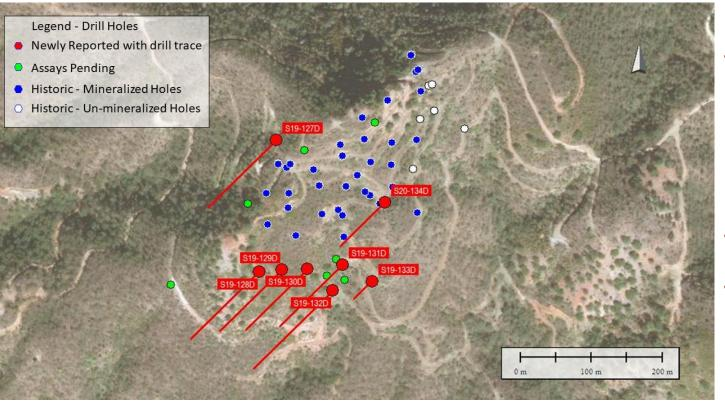
Water Test Wells Completed

- 5 locations were identified for further evaluation via reverse circulation (RC) drilling following a hydrological survey in Q4 2019.
- 800m of exploratory drilling (all holes combined)
- Water was discovered in all the target areas
- Casing and full-scale pump test to be completed on one specific hole that has the greatest potential to provide water volumes to allow for future expansions of operations.

Santana Project Phase 2 Exploration Results – Nicho Breccia Pipe

Deepest and Longest Mineralized Intersection Drilled at Nicho – S20-134

Significant expansion of Nicho pipe on to the southwest and south



Nicho Zone (Phase 2 Development Drilling)

- Deepest test of Nicho pipe to date (vertical depth of +300m) with S20-134 ending within a strongly mineralized zone
- April 30th drilling news highlights include:

 247.9m @ 0.60 g/t Au (S20-134) (>0.15 g/t composite interval – 121m @ 1.2 g/t)
 143.7m @ 0.50 g/t Au (S19-132) (>0.15 g/t composite interval – 72.5m @ 0.93 g/t)

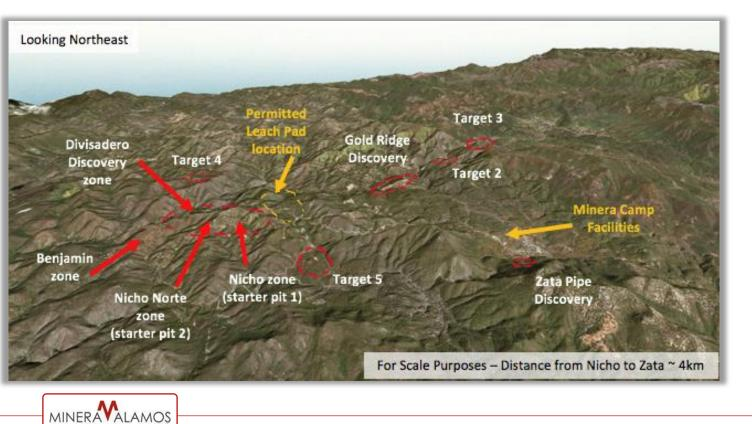
- Assays pending for 7 additional holes at Nicho
- Drilling expected to resume second half of May including testing of other pipes on the property



Santana Project Exploration potential

Potential to define a significant gold mineral district (>1-2MMoz potential)

Multiple targets; New discoveries; Actively being drilled



Divisadero Zone (2018 & 2019 Drilling Discovery)

- Gold-silver discovery ~200m N of Nicho Norte
 - ➢ 95.7 m @ 0.85 g/t Au, 9.8 g/t Ag
 - ➢ 96.4 m @ 0.42 g/t Au, 3.6 g/t Ag
 - 133.6 m @ 0.56 g/t Au, 6.5 g/t Ag

Nicho Zone (Phase 2 Development)

- Mineralized from surface to depth of +150m
- 2018 drilling highlights include:
 - ≻ 127.0m @ 0.81 g/t Au
 - 80.4m @ 1.05 g/t Au

Nicho Norte Zone (Bulk Test Mining Completed)

- Past drilling highlights include:
 - ➢ 93.0m @ 1.03 g/t Au
 - ➢ 74.7m @ 0.78 g/t Au

Phase 2 drilling continues with the expectation of approximately 2,500m to 3,000m of drilling each quarter in 2020 (Program expected to begin again in the second half of May)

La Fortuna Project PEA – High Grade Open Pit

A high-grade, low-CAPEX open pit operation with significant resource expansion potential – Notice of Permit Approval received

Location

- Durango State, Mexico; 100% owned
- ~6,200 ha

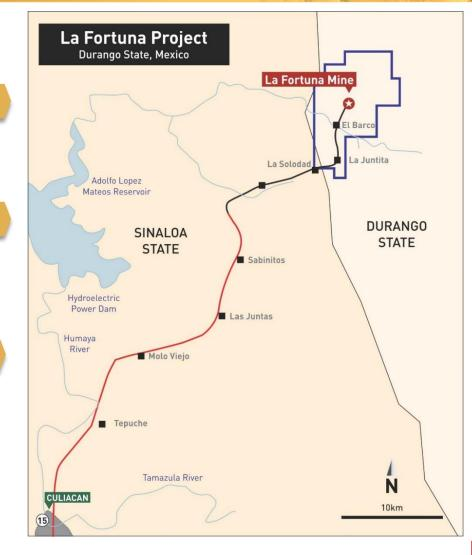
Infrastructure

- Easily accessible via a 100 km road from Culiacan, the Capital of Sinaloa State
- State authorities are extending a 2-lane upgraded paved highway to the project including grid power

Mine Plan / Stage

MINERAVALAMOS

- PEA contemplates a simple open-pit mine with initial 40-50K oz Au annual production and a low CAPEX start-up
- Major mill components procured and ready for shipping to site
- Final permitting drawing to a close Debt package negotiations underway
- 12-month build mine scheduling to follow successful construction of Santana



15

La Fortuna Project PEA – Economic summary

Pre-Tax NPV (7.5%)	US\$103.8M
Pre-Tax IRR	122%
After-Tax NPV (7.5%)	US\$69.8M
After-Tax IRR	93%
Pre-Tax Payback Period	9 months
After-Tax Payback Period	11 months
Ave. Annual Production	43k oz Au, 220K oz Ag 1,000 t Cu (50k oz AuEq)
Preproduction Capital	US\$26.9M
LOM Average AISC	US\$440/oz
Mine Life	5 years
Mill Throughput (avg. tpd)	1,100
Mill Grade & Recovery	3.68 g/t Au (90% recovery)
Gold Price	US\$1,250/oz
Silver Price	US\$16/oz
Copper Price	\$5,725/tonne
FX Rate (CDN\$/US\$)	0.77

93%

STRONG IRR After-Tax

US\$1,250/oz

PRUDENT Gold Price Assumption

11 Months

EXCELLENT After-Tax Payback Period

Notes:

1. AuEq – gold equivalent ounces.

"AISC per ounce" is a non-GAAP financial performance measure with no standardized definition under IFRS.
 Base case prices for gold, silver and copper were assessed at values approximately 2%-7% below the 3 year trailing average prices for each of the metals and below the majority of the publicly available forward looking estimates available as of July 2018.

4. Further details are provided in the Company's press release dated August 16, 2018.



PEA Cautionary Note: Readers are cautioned that the PEA is preliminary in nature and there is no certainty that the PEA results will be realized. Mineral resources are not mineral reserves and do not have demonstrated economic viability. Additional work is needed to upgrade these mineral resources to mineral reserves.

16

Value Proposition

MINERA ALAMOS

TSX-V: MAI

Growth Model Path to a mid tier producer

Santana

- Low Capex build supported by royalty
- Expand resource → 1Moz from operations
- Construction Q1 2020
- Mining Q4 2020

MINERAVALAMOS

La Fortuna

- Low Capex Build supported by royalty and internal financial resources
- Expand resource from operations
- Construction YE 2020
- Mining YE 2021

Santana Expansion

Growth Profile over 3 years

- Exploration driven expansion derived from ongoing drilling activities
- Expand resource and potential production profile from internal financial resources
- Expansion H2 2021 onwards

- Targeting +/- 700k quality ounces
- Low Capex

asset

- Large land package
 - Significant exploration upside

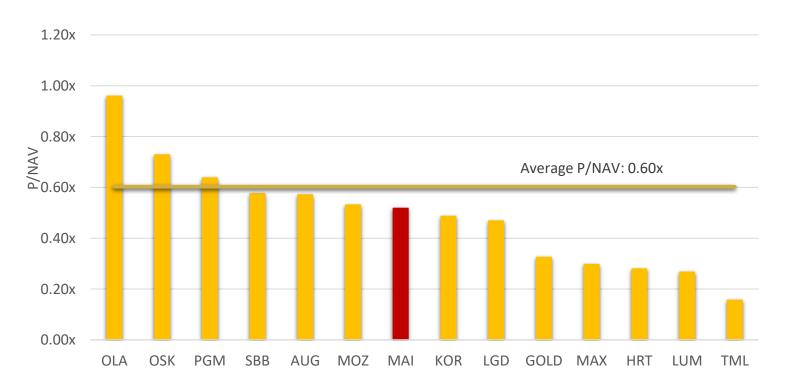
Acquire 3rd

18

Equity Performance Peer Gold Developer Comparables

Minera Alamos Peer Gold Developer Comparables

- Minera Alamos currently trades at a discount to its peer group (0.52x to 0.60x), indicating the strong re-rating potential and continued positive share price momentum, as it transitions from construction and into production at Santana
- Minera Alamos is also one of the few within the developer peer group that will graduate to the ranks of gold producer this year.



Source: Haywood, Capital IQ



Real business in action **Execution – 2019 a springboard for this year's transition**

The secret to our success so far - Business "101" - When you say you are going to do something – do it!

- Dealt with our legacy warrant overhang no artificial warrant related cap moving forward
- Permit Issuance On or ahead of guidance
- \$14 million construction funding secured
- Monetarized the Guadalupe property option for \$4 million of stock
- Now building our first mine



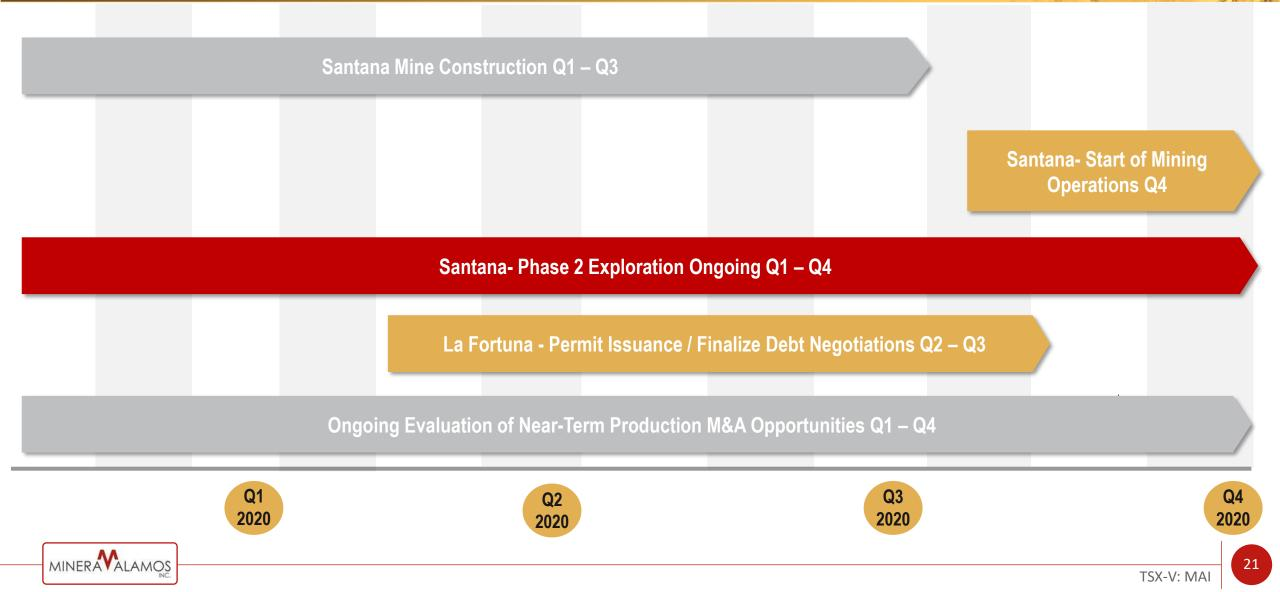
265% Share Price Appreciation Consistent Improvement In Average Trading Volume

3 Analyst Upgrades ... and now ~ 8-9 months From Planned Initial Gold Production



Real business in action

Executing in 2020 – The Transition to Gold Producer



Thank you MINERAL ALAMOS

TSX-V: MAI